

Grippers for collaborative robots Long stroke

RHLF -TM Series

With speed controller, cylinder switch Port size: ø4 push-in fitting







Specifications

-		
Item		RHLF
Bore size	mm	ø16 x 2
Actuation		Double acting
Working fluid		Compressed air
Max. working pressure	MPa	0.7
Min. working pressure	MPa	0.2
Port size		ø4 push-in fitting
Ambient temperature	°C	5 to 50
Operating stroke length	mm	32
Repeatability	mm	±0.03
Weight	kg	1.0
Display lamp		Blue/green
Cylinder switch		With T2H (Lit when red LED is ON)
		·

Note: When manufacturing the attachment according to the workpiece, refer to page 5.

How to order



ARobot flange BAccessories TM Robot authentication
--

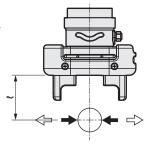
Code	Description	
A Robot flange		
Blank	Without robot flange	
F	With robot flange (*1)	

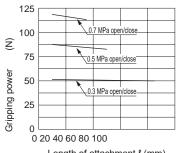
B Accessories		
Blank	No accessories	
Y2	Test attachment (*2)	
V	Directional control valve/tube (*3)	

- *1: Robot flange mounting bolts included
- *2: Use it for grip tests as it is made of resin. (Weight: 30 g per piece)
- *3: Directional control valve has ø4 push-in fitting (air supply port, A/B port), silencer (R1/R2 port) and mounting plate. Tube outer diameter ø4, length 2.5m×2. For more information on gripping force performance data directional control valve, refer to the Ending pages.

Gripping power performance data

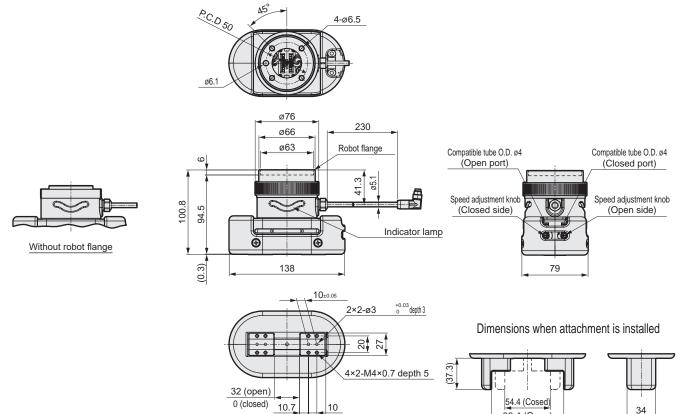
- · The gripping force represents the thrust in the direction of the arrow shown in the figure (for one finger).
- · The gripping force acting in the opening and closing directions of the gripper's attachment length ℓ when the supply pressure is 0.3, 0.5 and 0.7 MPa.
- Open direction(<), closed direction ()-)--(shown with continuous line)





Length of attachment ℓ (mm)

Dimensions



31.4

86.4 (Open)